

Versatile print engines, designed for demanding environments

ATTO SBONX

S84NX S86NX Print Engine Series



MATH S84NX


Robustness

MATH SBENK

Robust construction to lower damage risks and prevent downtime



Larger hinges (when compared with legacy model) to provide extra strength for securing cover.



Enhanced sensor assembly that stays firmly in place, even under heavy use.

Pressure roller

SATO S84NX

New, durable roller assembly.



Print mechanism framed with aluminum extrusions (instead of welded plates) for added ruggedness.

Improved dust and splash protection

Print engine can withstand use in dusty environments or where water may be splashed.

(Note that product is not IP rated for dust or water resistance.)



S84NX S86NX Print Engine Series

For high volume, 24/7 mission critical print and apply labeling operations.

/ Feature overview

3.5-inch color LCD and dual-color LED indicators

Large color display for ease of operation. LED indicators help users quickly assess printing status and identify errors even from a distance.

Standard user interface

Users familiar with SATO's CLNX printers can operate the print engine in the same way. This helps operators to quickly migrate to online printing.

Built-in video tutorials

Instructional videos guide users to perform basic operations such as media loading, parts replacement and error resolution lowering the learning curve.

Smart print head

Usage of each print head can be locally tracked and/or monitored remotely by its serial number via SOS (SATO Online Services) to enable timely replacement.

Versatile specifications to meet diverse needs

Left or right-hand orientation; 4 or 6-inch print width; Direct thermal or thermal transfer printing; 203, 305 or 609 dpi print resolution available. (609 dpi S84NX only)

RFID option (for S84NX only)

Users can use the print engine for printing and encoding UHF RFID labels/tags, configuring the necessary settings easily with SATO's All-In-One Tool (AIOT)*. RFID adoption is growing, with new requirements and mandates, aligned with improving the supply chain.

*A printer management utility that allows users to seamlessly configure SATO printers across system-wide infrastructure.







/ Usability

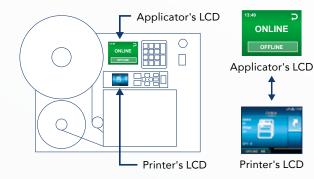
Intuitive operation and ease of use to maximize productivity

Standard emulations onboard

Support SZPL and other major printer languages, for seamless fit into existing systems.

One display concept

Enable centralized control of print engine operations from the applicator's display with a new command.





Connect easily to different external devices. USB port added to the side for greater ease of connecting removable memory devices.





Multi-national language support

Support 31 display and 47 print languages, to meet the needs of global workforces and businesses.

Amer 1814 Goederman Amer 1814 Goederman Američa Salam Sejahtera 前に 122 Xin Chào Halo Bong Alarda #酒精 こんにちは しゃ Forset Hello Goede midar America Merica

Adjustable backfeed speed

Let users choose from multiple backfeed speed options, an enhancement from legacy model.



Customizable shortcut menu

Let users create custom shortcuts for quick access to operations they perform frequently.

Shortcut	10.31
Counters	>
Build Version	>
Speed	6 ips
Darkness	6
Feed Speed	>
UNREGISTER	

New settings to minimize interruptions during printing

Enabling page clipping mode

Use this to clip off any remaining print data at label edge and continue printing without triggering errors.



Cover sensor disable

For higher than usual vibration environments.



/Ease of maintenance

User-replaceable parts with easy-to-access layout for ultimate serviceability

Toolless print head replacement

No tools needed.

Easy and wide access to clean, remove and replace the printhead.



Easy roller replacement

Simply loosen one screw to remove roller from the front of the printer. For easy identification, a different line marking is used for each type of roller shaft.







Pure line visual indicator platen roller

Feed Pressure roller roller Platen roller


Convenient access to rear components

Rear chassis opens outward on both sides so that internal components such as mainboard, gearbox and power supply can be accessed simultaneously.



Improved gearbox design

Gearbox elements are integrated into an assembly to facilitate fast removal. The new design also makes it easier to assemble, disassemble and repair the gearbox.



-changing technologies

SOS Virtual customer engineer, right on site

SOS (SATO Online Services) is a cloud-based maintenance solution that keeps printer operations running and visible.



SOS

SATO Online Services

Video



Enjoy preventative maintenance and quick troubleshooting

Use SOS to monitor cloud-connected printers 24/7 using their operating data. SOS sends notifications when expendable parts need replacement, and offers prompt and effective resolution to printer errors when they occur. This helps reduce unplanned downtime by as much as 86%*. *Based on survey conducted by SATO in Japan.





Manage printers across multiple locations efficiently

View the status of all printers at a glance using the dashboard and easily adjust print speed, print darkness, print position or network settings remotely as needed. The dashboard can be accessed via SOS Web or on the go via SOS Smart App.

New value-add with SATO's game

AEP SATO

Application Enabled Printing

Intelligence inside the printer for standalone printing

SATO AEP (Application Enabled Printing) is a powerful onboard intelligence that enables customization of printer operations to simplify labeling processes and reduce business costs.

Achieve PC-less printing

Print independently without costly computers or network connections by using data input from on-screen keyboard or via peripherals such as scanners and scales.

Customize printer screen

Customize screen with company logo,

helpdesk phone number, IP address, asset ID or other information based on

user needs.





Video



Print directly from PLC

Use SATO AEP to easily integrate printer with devices such as programmable logic controller (PLC) for direct and more efficient printing. No need for special printer firmware or device customization.

SATO

→ A 22 IT Support: 0800 123 456

Printer ID 01

SATO AEP also supports customization of the external signal (EXT) interface.



Streamline RFID printing and encoding

Upload log files automatically to user systems for traceability after printing and encoding RFID labels/tags.



Video

GENERAL SPECIFICATIONS | S84NX/S86NX

PRINT SPECIFICATIONS		
Print Method	1) Direct thermal/Thermal transfer, 2) Direct thermal only	
Print Mode	Dispense, Continuous, Dispense & Print	
Resolution	S84NX	203 dpi (8 dots/mm), 305 dpi (12 dots/mm), 609 dpi (24 dots/mm)
	S86NX	203 dpi (8 dots/mm), 305 dpi (12 dots/mm)
Speed	S84NX	16 ips (406.4 mm/sec), 14 ips (355.6 mm/sec), 6 ips (152.4 mm/sec)
	S86NX	14 ips (355.6 mm/sec), 12 ips (304.8 mm/sec)
Print Area	S84NX	4.1" (104.0 mm)
1) Maximum Width	S86NX	6.6" (167.5 mm)
Print Area 2) Maximum Length	S84NX	98.43" (2500.0 mm), 59.06" (1500.0 mm), 15.75" (400.0 mm)
	S86NX	98.43" (2500.0 mm), 59.06" (1500.0 mm)

MEDIA SPECIFICATIONS			
Sensor Type	Adjustable transmissive sensor for gap, Adjustable reflective sensor black mark, Paper end, Ribbon near-end/end		
Media Type	Roll (Die-cut, Continuous)		
Media Size (with liner)	Width	S84NX	0.51" (13 mm) to 5.16" (131 mm)
		S86NX	2.13" (54 mm) to 7.09" (180 mm)
	Minimum	Continuous mode	0.36" (9 mm)
	length	Dispense 0.51" mode (13 mn	0.51" (13 mm)
	Thickness	0.002" (0.05 mm) to 0.012" (0.31 mm)	

RIBBON		
	S84NX	0.98" (25 mm) to 5.04" (128 mm)
Width	S86NX	2.32" (59 mm) to 6.99" (177 mm)
Length	1968.5 ft (600 m) on 1" (25.4 mm) ID core	
Wind	Face-in/Face-out, no setting change required	
SATO Genuine Consumables	For maximum print quality and optimum use, SATO recommends the use of SATO genuine consumables.	

MEMORY & PROCESSING SPECIFICATIONS		
Receive Buffer	2.95 MB	
Memory	Flash memory: (CPU1) 2 GB+ (CPU2) 4 MB	
	SDRAM: (CPU1) 256 MB+(CPU2) 64 MB	

USER FRIENDLY SUPPORT TOOLS		
Large Status LED	Blue/Red	
Display Panel	3.5" full-color LCD	
Alarm Sound	Beep (4 volume settings)	
Self Diagnosis	Head check, Auto sensor calibration	
Simple Stand-alone Mode	Via USB; the number of printable label formats depends on USB memory size	
Emulations	LCD selectable: SZPL, SDPL, SIPL	
Remote Setting	Web browser, SATO All-in-One printer utilities	
Remote Maintenance	SOS (SATO Online Services), SNMPv3	
СОММ	IUNICATION INTERFACES	
Standard	USB 2.0 (Type B), RS232C, Ethenet (Protocol TCP/IP: LPR, FTP, SNMPv3, NTP, HTTP, DHCPv4), External signal (EXT) interface	
Optional	Wireless LAN interface	
External Memory	N/A	

OPTIONS			
Accessories	W-LAN kit, UHF RFID kit ISO18000-6, Type C (S84NX only)		
	FONT	5	
Internal Fonts	17 bitmap SATO fonts, 30 scalable SATO fonts, Multi-national language support (47 languages/Unicode), Single and double byte fonts (Korean, Chinese, Japanese)		
BARCODE S	YMBOLOGIE	S SPECIFICATIONS	
Barcodes	Linear	Code 39, Code 93, Code 128, Codabar (NW7), EAN8/13, GS1-Databar™, GS1- 128 (UCC/EAN128), Interleaved 2/5, Industrial 2/5, JAN 8/13, Matrix 2/5, MSI, Bookland, Postnet™, UPC-A/E	
	2D Symbologies	PDF417, MicroPDF, MaxiCode, GS1 DataMatrix, QR Code, Micro QR Code, Composite symbologies, Aztec	
OPERATING	& ENVIRONMEN	T CHARACTERISTICS	
Electrical Requirements	& ENVIRONMENT CHARACTERISTICS Universal auto-ranging power supply, 100-240 VAC+/-10%, 50/60 Hz		
Standards & Agency Approvals	IEC 60950, CE Marking, NEMKO-GS, cMETus, UL60950-1, CSA C22.2, EN 60950-1, FCC, ICES-003, NMB-003, RCM, CCC, SRRC, KC, ROHS compliant		
	Operating	-5 to 40°C, 15-85% RH, Non-condensing	
Environment	Storage	-20 to 60°C, 15-90% RH, Non-condensing	
PHYS	PHYSICAL CHARACTERISTICS		
S84NX	Dimensions	Width: 9.65" (245 mm) Depth: 16.06" (408 mm) Height: 11.81" (300 mm)	
	Weight	DT/TT: 31 lbs (14.1 kg) DT only: 28 lbs (12.7 kg)	
	Dimensions	Width: 9.65" (245 mm) Depth: 18.22" (463 mm) Height: 11.81" (300 mm)	

SATO AMERICA 14125 South Bridge Circle Charlotte, NC 28273 Phone: (704) 644-1650 sales-sallc@sato-global.com



Height: 11.81" (300 mm)

DT/TT: 34.1 lbs (15.5 kg) DT only: 30.8 lbs (14.0

All information in this leaflet is accurate as of May 2022.

Product specifications are subject to change without notice.

kg)

Any unauthorized reproduction of the contents of this leaflet, in part or whole, is strictly prohibited. The N-Mark is a trademark or registered trademark of NFC Forum, Inc. in the United States and in other countries. All other software, product or company names are trademarks or registered trademarks of their respective owners.

Weight

S86NX

www.satoamerica.com